



Status Updates

- Public Comment
- Financials/Budget Update (Rae-Ellen)
 - Initial budget projections
- Partnership Update and Financials (Bernie)
- Communications (Betsy)
- COVID-19 relief funds (CRF) (Josh)



FY 2021-2022 Year End Health Account Balances

Budget Review 12.15.21

Active Employee Healthca	re Appropriati	on
Projected Appropriation Balance	\$	19,554,684.23
Active Employee Healthcar	e FAD Accou	nts
Projected Active Health FAD	\$	122,714,555.54
Projected Active Rx FAD	\$	30,667,493.80
Combined FAD Balances:	\$	153,382,049.33
Retired Employee Healthca	re Appropriat	ion
Projected Appropriation Balance	\$	-8,344,661.84
Retired Employee Healthcare C	DPEB FAD Ac	counts
Projected Retiree Health	\$	129,462,930.96
Projected Retiree Rx	\$	37,423,468.49
Combined FAD Balances:		



Partnership 2.0

As of 1/1/22 we have 153 groups enrolled totaling almost 26,000 employees and over 63,000 members.

As of 1/1/22, we had 102 groups who have completed their 3-year contract commitment under Partnership and had the option of leaving the plan without an early termination penalty. To date, no group has left Partnership 2.0.

We have several large groups that are expressing interest for 7/1/22.

Partnership 1.0

As of 1/1/22 we still have 5 groups remaining totaling approximately 2,400 employees and just under 3,400 members.

Partnership



Partnership 2.0 Plan Update

153 groups enrolled totaling over 63,000 members without a single group choosing to leave the plan

- Plan continues to be in good financial standing
- FY 2021 Medical Loss Ratio = 91.2%
- FY 2021 Admin Cost % = 2.9%
- FY 2022 Projected Medical Loss Ratio = 98.7%
- FY 2022 Projected Admin Cost % = 2.4%
- FAD Balance as of 12/31/21 = \$58,486,561

Email Communications











Email Topic	Sent	Audience	Total Reached	Total Opens	Total Clicks	Event Impact (unique) / Combined
Live Event: Diabetes Resources (Livongo / DPP)	11/16, 9am 11/17, 9am	State email+ Partnership email*	28,188 6,710	10,733 2,570	1,279 82	136 event attendees 22 questions 82 (state) / 14 (SPP) used the CDC prediabetes test link
Get Help with Orthopedic Injuries (Upswing Monthly webinars)	12/2, 7am 12/2, 2pm	State email Partnership email	28,119 6,682	8,970 2,439	671 3,073	206 registered 84 attendees
Free Online Resources (HEP, Upswing, DPP, Livongo)	12/23, 3pm 12/29, 11am 12/28, 11am	State email State personal SPP Personal email (HEP list)	27,839 32,436 23,649	12,284 19,390 13,226	2,272 1,273 1,395	1,237 checked HEP 151 CDC prediabetes test 322 visited CareCompass site 258 Upswing webinar registration 179 Upswing SOCT site

⁺Email shared with Agency benefit contacts to distribute to employees first.

^{*}Email shared with Partnership Group admins to distribute to members. Some groups opted out of our direct member email distribution list.

Care Compass Website & Google Ads



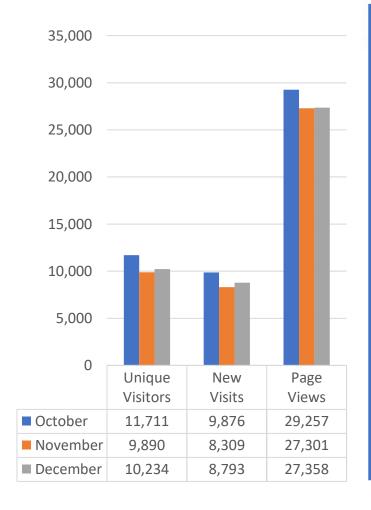


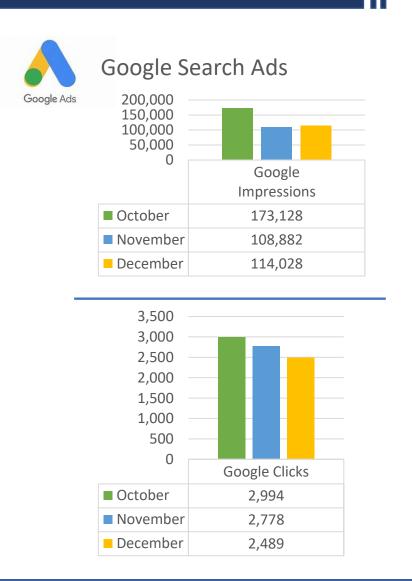




Unique Visitors include people who visited CareCompass this month, plus anyone who visited in the previous month and then returned this month. Only 1 visit is counted if someone visits multiple times in a month.

New Visits are total number of visits in the month.





Social / Digital Communications

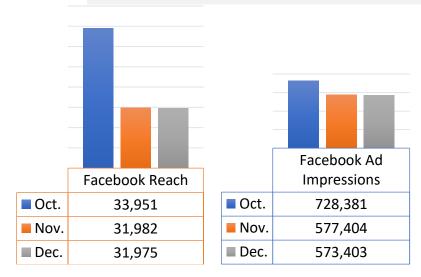
OFFICE of the STATE COMPTROLLER

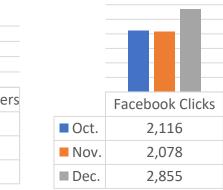




November: Diabetes and Diabetes Prevention, flu shot and Live Events

December: HEP, Upswing and Self-Care

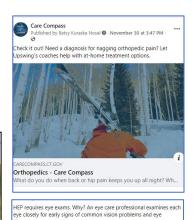






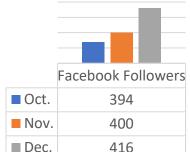












(Survey response) Preferred Communication Mediums: Union Impact

		2 5	
4	C A	KE	
	X	X	
C	οМ	PAS	SS

Communications / Resources		All Survey Responses 3,501	Union / Hazardous Duty 268 (7%)	Union / Non- Hazardous Duty 2,654 (75%)
CareCompass.ct.gov	Never Heard of it	386 (11%)	39 (15%)	294 (11%)
(webpage)	Do Not Use it	1,014 (29%)	70 (26%)	791 (30%)
	Helpful + Very Helpful	504 (14%)	92 (34%)	959 (36%)
CareCompass Email	Never Heard of it	440 (13%)	42 (16%)	329 (12%)
	Do Not Use it	1,184 (34%)	80 (30%)	919 (35%)
	Helpful + Very Helpful	1,276 (37%)	79 (29%)	926 (35%)
Mailed Information	Never Heard of it	253 (7%)	27 (10%)	190 (7%)
	Do Not Use it	912 (26%)	58 (22%)	705 (27%)
	Helpful + Very Helpful	1,497 (43%)	114 (43%)	1131 (43%)
Virtual Spotlight Events	Never Heard of it	661 (19%)	66 (25%)	506 (19%)
	Do Not Use it	1,840 (53%)	127 (47%)	1,413 (53%)
	Helpful +Very Helpful	297 (8%)	40 (15%)	406 (15%)
Agency Benefit Contacts	Never Heard of it	211 (6%)	21 (8%)	164 (6%)
	Do Not Use it	1,571 (45%)	99 (37%)	1,238 (47%)
	Helpful + Very Helpful	872 (25%)	70 (26%)	626 (24%)

(Focus Group) Preferred Communication Mediums: Union Impact



	All	Union	Non-Union
Item mailed to your home	49%	50%	49%
Care Compass emails	30%	38%	33%
Care Compass webpage	35%	36%	36%
Care Compass FB page	1%	1%	3%
Conversation with coworker, family or friend	28%	31%	28%
Email/printed material from your agency's benefits staff	56%	53%	64%
Virtual event (webinar, carrier spotlight, etc.)	39%	34%	51%
Other	8%	7%	5%

Confidential—Do not distribute


(Focus Group) Communication Mediums: Agency Impact



	All	Admin	Higher Ed	Public Health/Policy	Social Services	Transport
Item mailed to your home	49%	46%	50%	36%	69%	45%
Care Compass emails	30%	51%	25%	27%	50%	18%
Care Compass webpage	35%	42%	29%	27%	50%	36%
Care Compass FB page	1%	0%	0%	9%	7%	0%
Conversation with coworker, family or friend	28%	20%	46%	36%	19%	45%
Email/printed material from your agency's benefits staff	56%	60%	63%	64%	50%	45%
Virtual event (webinar, carrier spotlight, etc.)	39%	63%	17%	18%	38%	27%
Other	8%	9%	17%	9%	6%	18%

Segal Benz Confidential—Do not distribute

Thank you.



COVID Relief Funds

Amounts Reimbursed in Recent Journal	Credited 12/14/2021
Totals Active State	36,140,837
Totals Non-Medicare Retirees	10,603,695
Partnership	43,892,548
	90,637,080

• Rate Impact: -4.0% to -4.5% on the rates for July 1, 2022 through June 30, 2023.

This estimate was based on the following assumptions:

- Assumed no change to State Active premium/lives for FYE22 from rate development in April 2021
- Based Partnership 2.0 annualized premium on September 2021 premium
- Assumed 6% standard trend / rate increase for July 1, 2022
- Assumed same methodology used for July 1, 2021 rates to determine reserve adjustment based on combined FAD account balances for State Active Medical/Rx and Partnership 2.0 Medical/Rx.



Questions and Comments



Adjourn